


FREE STATE PTA CON LIVE AUGUST 12-14, 2021



I Will Change the World By...





How does it work?



Students REFLECT on a common theme and use their imagination to CREATE original works of art.

All participants CELEBRATE and share their artistic works with their family, school and community.



A Little Bit of History

- National PTA Reflections is PTA's cornerstone arts program
- Developed in 1969 by Colorado's PTA President Mary Lou Anderson to encourage students to explore their talents and express themselves
- Reflections has inspired millions of students to ponder a theme and create original artwork.
- Each year, students in Grades Pre-K 12, are recognized for bringing the theme to life in the following six categories: dance choreography, film production, literature, musical composition, photography and visual arts (including 3D Art).



About PTA in Maryland

- Our PTA in Maryland is now Free State PTA
- How Reflections will be managed for Maryland has not yet been decided and no chair has been selected
- Maryland students will be eligible to participate through their local PTA's



2021-2022 Program Theme

 An annual theme is determined by the National PTA Reflections

Theme Search Contest.

• Students may enter their theme idea according to Guidelines yet to be determined.





Theme Search Contest

- Guidance for the theme search in Maryland will be available in August 2021
- Selected entries will be submitted to National PTA for consideration
- Use the previous themes list to avoid submitting duplicate themes
- The winning National theme will be used for the Reflections program for 2023-2024



Agenda

Getting Started


Promote your program

Judging student submissions

Submitting submissions

Celebration and Wrap Up





Step 1. Getting Started

- ☐ Enroll Your PTA in the National PTA Reflections program at PTA.org/Reflections
- ☐ Access your Council deadlines and instructions
- ☐ Recruit a committee to support you.
- ☐ Recruit a team of experienced arts judges to review student works




Use your checklist to Set your Timeline

Keep track of important dates:

- ✓ Submission deadline
- ✓ Judging Period
- ✓ Celebration event date
- ✓ Council/State Deadlines

Leaders Checklist Step 1. Getting Started Enroll in the national program at <u>PTA.org/Reflections</u>. ☐ Visit your state's Reflections website to confirm student eligibility and gather important ☐ Determine which arts categories and grade divisions your PTA will offer. New program leaders may consider getting started with one or more arts category and division. Plan and budget for your awards, prizes and recognition activities. ☐ Recruit a committee to help you promote participation, coordinate judging and host ☐ Recruit experienced artists to review student works. ☐ Share your program plans with your PTA and school leaders. Step 2. Promote Your Program ☐ Distribute program rules and entry forms to students and teachers. ☐ Promote your submission deadline and instructions on how to enter. Don't forget to include any available awards, scholarships and prizes! ☐ Use #PTAReflections to share how your school participates in Reflections during National Arts & Humanities Month this October. Step 3. Review Submissions Collect and organize submissions by category and division. Qualify entries according to each arts category rules. ☐ Share judging materials and submissions with your volunteer judges. Collect scores from judges and rank submissions. ☐ Gather awards and prizes and prepare works for exhibition Step 4. Celebrate Participants Announce awardees to the whole school community. ☐ Host a Reflections Celebration Event to showcase student work and distribute certificates/awards. Offer state and national opportunities for student recognition by sending your finalists to the next judging round. Step 5. Wrap Up Return non-advancing submissions to students. □ Recognize volunteers, community partners, and judges. □ Evaluate your program to consider future improvements.





Check for interest in participating

Send flyer out early in the year

 Return entry form and rules to interested students



Step 2. Promote Your Program

- Distribute rules and entry forms.
- Describe categories and divisions available
 - CATEGORIES:Dance Choreography, Film Production,Literature, Music Composition, Photography, Visual Arts
 - DIVISIONS:Special Artist, Primary, Intermediate, MiddleSchool, High School





Entry Form

Complete before distribution ->

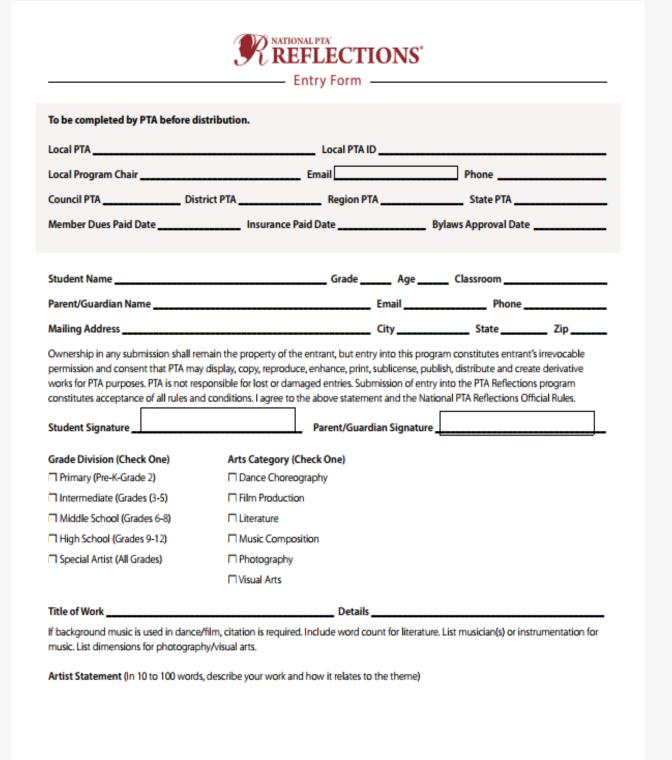
Student Information ->

Student/Parent Signatures ->

Submission Category and Division ->

Title and Details of Submission ->

Artist Statement ->







Special Artist Division

This **Special Artist Division** welcomes students from all grades and offers non-artistic accommodations for students to participate fully in PTA Reflections. **Student recognition** and awards are announced as part of the Special Artist Division.

ACCOMODATIONS

- □Non-artistic accommodations (e.g. adaptive technology; transcribing; holding a camera)
- Assistants must refrain from being involved in the artistic process (e.g. developing an artist statement, choreography, music lyrics, storyboards, etc.)


Students who identify as having a disability and may receive services under IDEA or ADA:
Section 504 may enter in the Special Artist Division OR grade division most closely aligned to their functional abilities.







Dance Choreography



Solo and ensemble works of all dance styles are accepted. Entrant must be the choreographer and may also be the performer, or one of the performers. If background music is used, cite it on the entry form.

VIDEO

- ☐ File must not exceed 5 min. and 1 GB in size.
- ☐ Accepted formats: AVI, FLV, WMV, MOV, MP4



Film Production

Accepted short film styles include: Animation, narrative, documentary, experimental or media presentation. Entrant must be the screenwriter, cinematographer, editor and producer. If background music is used, cite it on the entry form.

VIDEO

- ☐ File must not exceed 5 min. and 1 GB in size.
- ☐ Accepted formats: AVI, FLV, WMV, MOV, MP4.
- ☐ Use of PowerPoint is prohibited.






Literature

Accepted forms of fiction and nonfiction include: Prose, poetry, reflective essay, screen play and play script, narrative, and short story. Entrants may write in their primary language as long as an interpretive English translation is also attached. Use of copyrighted material is prohibited.

WRITING

- ☐ Must not exceed 2,000 words.
- ☐ May be handwritten or typed.
- ☐ Single-sided print on 8 ½x11" paper.
- □PDF file.







Music Composition

All music styles and combinations of instrumentation are accepted. Entrant must be the composer and may also be the performer, or one of the performers. Use of copyrighted material is prohibited.

AUDIO

- ☐ File must not exceed 5 min. and 1 GB in size.
- ☐ Accepted formats: MP3, WMA, WAV, ACC, FLAC.

NOTATION


- □Only required for middle and high school divisions.
- ☐ Score/tablature in PDF format.





Photography

Photo must be a single print/digital image. Collages and collections of photos are not accepted. Entrant must be the photographer and may use a variety of digital editing techniques including but not limited to, multiple exposure, negative sandwich and photogram.



PRINT

- ☐ Must be no smaller than 3x5 inches and no larger than 8x10 inches.
- \square Accepted print formats: Mounted on mat or poster board no larger than 11x14 inches.
- ☐ Framed prints are not accepted.

DIGITAL IMAGE

- □ Dimensions must be at least 640x960 (pixels) and 300 dpi (resolution).
- ☐ Accepted file formats: JPEG, JPG, GIF, PNG.





Visual Arts

Works of both fine and design arts are accepted, including but not limited to:

architectural drawing and models, ceramics, collage, computer generated images and graphics, crafts, drawing, fashion clothes and jewelry, fiber work, mixed media, painting, printmaking and sculpture.





2D WORKS

- ☐ Mounted on sturdy material.
- □No larger than 24x30 inches with matting.
- ☐ Framed entries are not accepted.
- ☐ Include one digital image of artwork with your submission.

3D WORKS

☐ Include 3 digital images of artwork at different angles.



Step 3. Coordinate Judging

- □Collect submissions by category and division.
- ☐Scan submissions for completeness and qualification.
- ☐ Provide judges with instructions and materials.
 - •IN PERSON: Display works on tables. Tri-Fold entry form and instruct judges to rotate around the room and complete their score card.
 - **ONLINE:** Share digital copies of student works using a cloud based file sharing platform.

To hide names and show title and artist statement, Tri-Fold Student Entry Form.

☐ PRIMARY (Preschool- Grade 2) ☐ HIGH SCHOOL (Grades 9-12)	☐ DANCE CHOREOGRAPHY	☐ MUSIC COMPOSITION
☐ INTERMEDIATE (Grades 3-5) ☐ SPECIAL ARTIST (All Grades)	☐ FILM PRODUCTION	□ PHOTOGRAPHY
☐ MIDDLE SCHOOL (Grades 6-8)	LITERATURE	□ VISUAL ARTS
TITLE OF ARTWORK		
ARTWORK DETAILS (Dance/Film: cite background music; Music: mus	ician(s)/instrumentation: Literatur	e: word count: Photo/Visual
Arts: materials & dimensions)		e. Word count, Frioto, Visual
,		
Arts: materials & dimensions)		L. Word County Filescoy Visual
Arts: materials & dimensions)		L. Word County Filecoy Visual
Arts: materials & dimensions)		L. Word County, Filectory Vision
Arts: materials & dimensions)		L. Word County Filedoy Visual
Arts: materials & dimensions)		L. Word County Filedoy Visual
Arts: materials & dimensions)		L. Word County, Filecopy Vision
Arts: materials & dimensions)		

Submission Instructions

- 4 submissions per category/division can advance to Council/State
- Forms to accompany submission to Council/State—entry form for each entry, participation form, entrants list
- Packing instructions/electronic file storage in rules sheet for each arts area
- Council Awards announced in February, State Awards announced in March, National Awards announced in May



Step 4. Celebrate Your Students

- ☐ Assign awards by category and division.
- ☐ Celebrate your students:
 - a) Announce winners on social media #PTAReflections and school website.
 - b) Offer awards from **ShopPTA.com** and donated prizes from community supporters. Consider awards unique to your school community.
 - c) Host a student recognition event for families.
 - d) Showcase student works at school and in the community.
- □Advance finalists to the next level according to regional/state guidelines and deadlines.



Step 5. Wrap Up

□Upon enrollment, receive a post-program survey in December to share feedback and report participation totals. ☐ Recognize partners and volunteers. ☐ Return non-advancing works. ☐Gather feedback from participants, attendees, volunteers and partners. Host a debrief with your committee and share successes at PTA and school meetings. ☐ Record notes and contacts for next year's program chair.





Presentors: Traci Tatum tracitatum41@gmail.com

HCCPTA Chair: Carol Ellis cae15@comcast.net

National PTA: PTA.org/Reflections

